


#### National Research Center



Results for
Charlottesville, VA
2022 National
Community Survey™



## **Civic Communication & Analytics Platform**

Smarter, better connected communities. A civic surveying, policy polling, and constituent communication tech platform.

National Research Center

## **Advanced Survey Science & Performance Analytics**

Data insights to help communities move forward. The premiere provider of professional civic surveys and performance benchmarking analyses.

Questions about our product?

Visit www.polco.us to learn more

**Exclusive partners of:** 







#### Role of Resident Surveys in Local Governance



Monitor trends in resident opinion



Inform budget, land use, strategic planning decisions



Measure government performance



Benchmarking to other communities

#### **Facets of Community Livability**







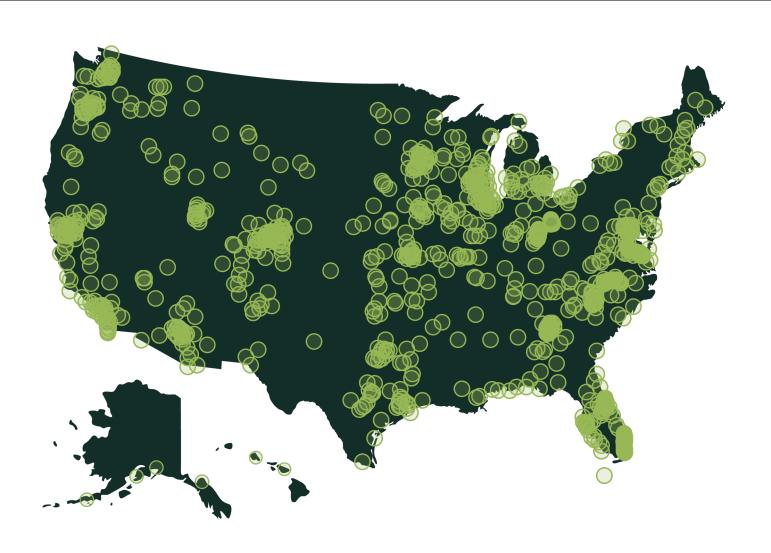
#### The National Community Survey™ in Charlottesville

#### The NCS™ for Charlottesville, VA

- Fifth time conducting The NCS (previous surveys in 2012, 2014, 2016, and 2018)
- Survey conducted from November 9, 2022 December 21, 2022
- Mailing approach employed:
  - Probability-based sample of 2,800 randomly selected households
  - 371 total responses received
  - 14% overall response rate
  - Non-probability, open-participation survey: 356 responses
- Results statistically weighted to reflect Charlottesville overall
- 95% confidence interval with a +/- 5% margin of error

#### Polco's Benchmarking Database





More than <u>500</u> comparison communities across the nation.

Representing the opinions of more than <u>50 million</u> residents.





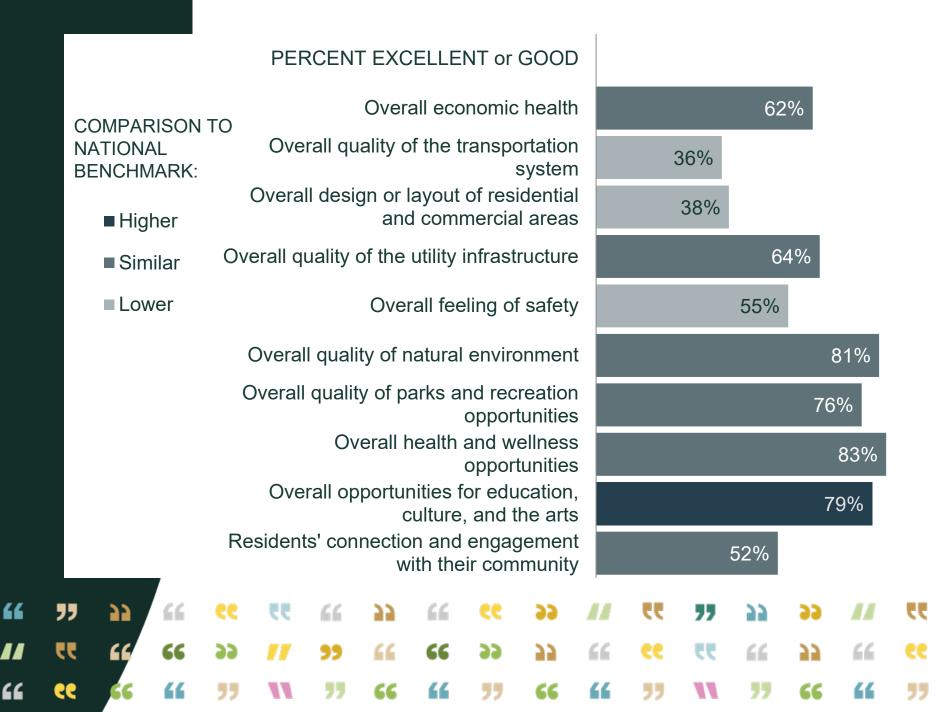
# Overview of Survey Results





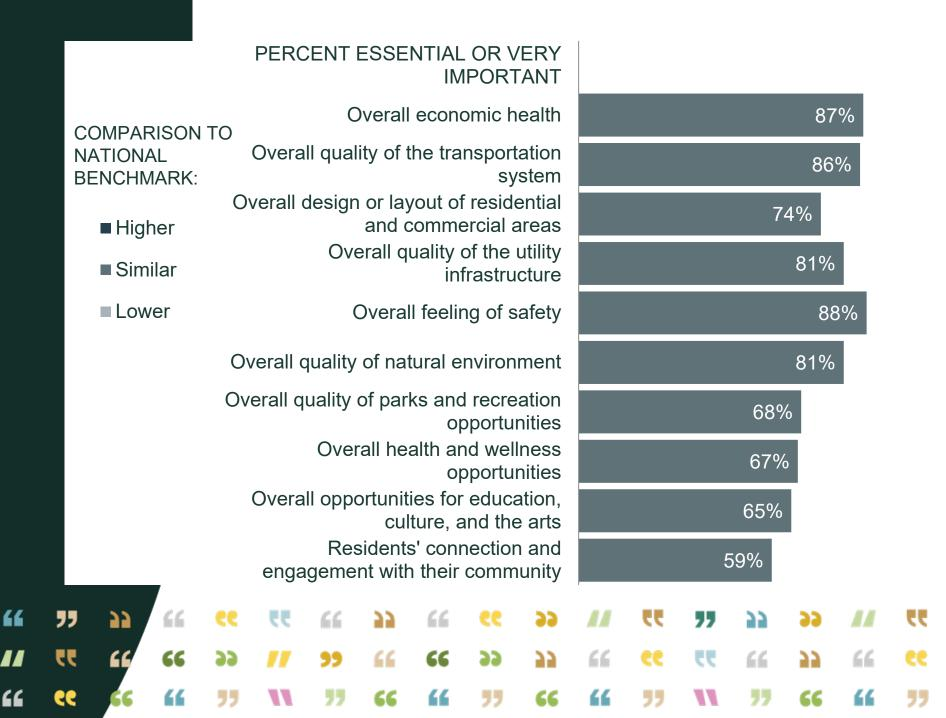


# Facets of Community Livability: Quality





# Facets of Community Livability: Importance



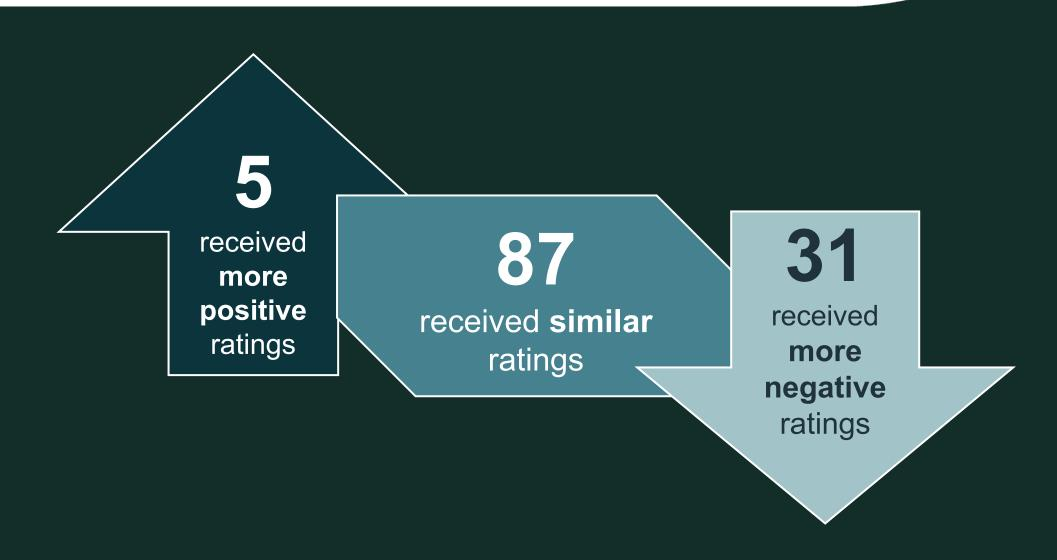
#### **Balancing Quality and Importance**





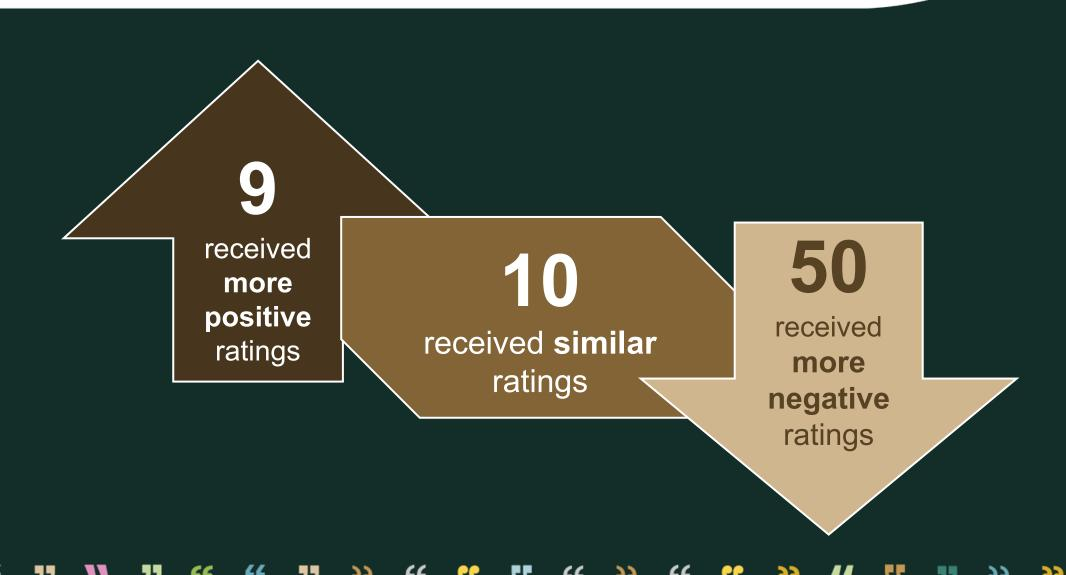
#### **Comparisons to National Benchmarks**





#### Comparisons from 2018 to 2022







#### **Key Findings**







Residents
generally feel
safe in
Charlottesville
but have some
concerns about
police services.



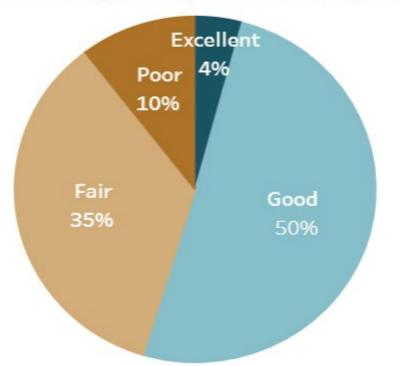




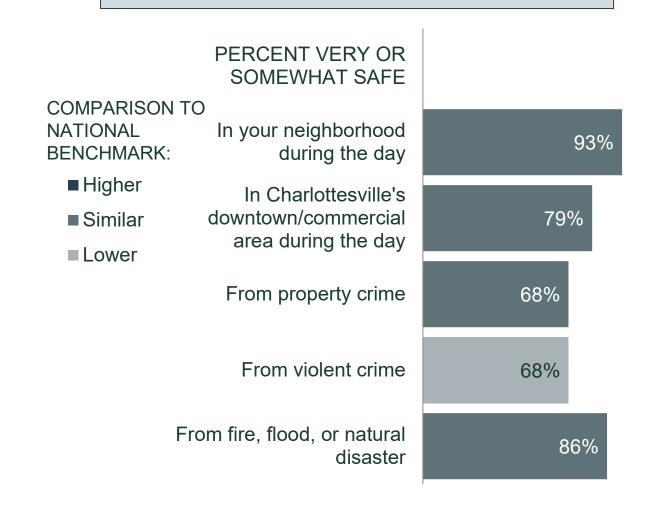
#### Safety in Charlottesville







#### Please rate how safe or unsafe you feel:



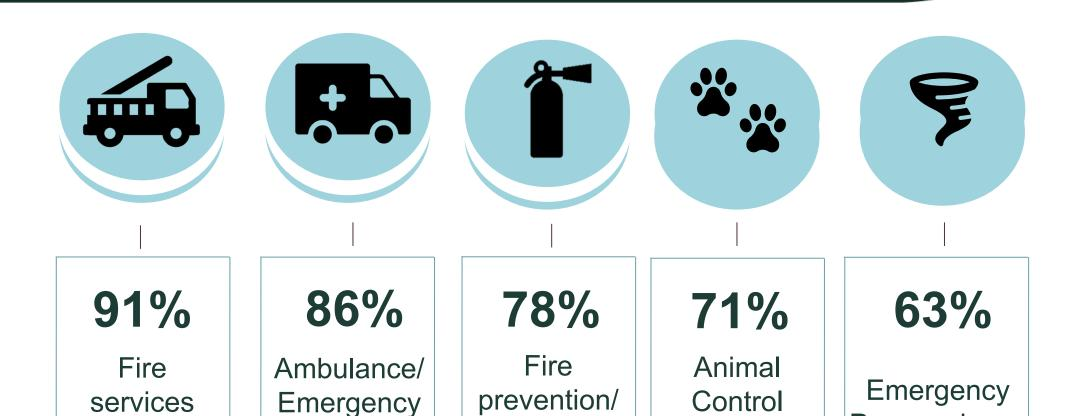
#### **Safety Services in Charlottesville**

medical

services



**Preparedness** 

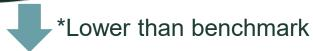


education

Percent excellent or good
All similar to national and peer benchmarks

#### Policing in Charlottesville





Police Services Overall quality of police/sheriff services (53%)



\*Percent excellent or good


The city should focus on reducing crime and disorder (74%)

It is essential or very important for the City to increase service levels for police patrol and investigative services (70%)

Resident Priority



Residents
appreciate
Charlottesville's
natural
environment and
recreational
opportunities.



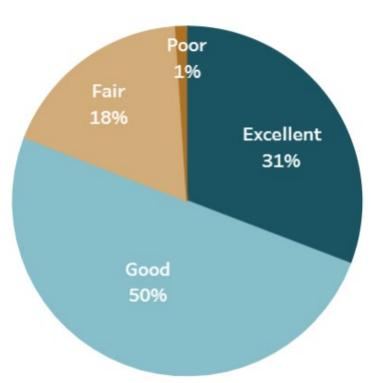


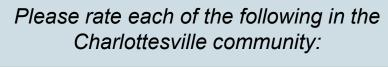
#### 早

#### The Natural Environment in Charlottesville











#### Parks and Recreation in Charlottesville





There are sufficient fitness opportunities and availability of paths and walking trails.




Charlottesville provides excellent or very good quality recreation programs and facilities.



It is essential or very important to provide more and improved parks and open space.



**Charlottesville** residents widely use alternative forms of transport and support increasing transportation options.



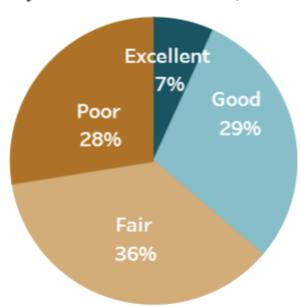




#### **Mobility in Charlottesville**



Overall quality of the transportation system in Charlottesville, 2022



61% Ease of travel by car

60% Ease of walking in Charlottesville

38% Ease of public parking


Traffic flow on major streets

Ease of travel by bicycle

Ease of travel by public transportation



While ratings for utilities are strong overall, Charlottesville residents point to affordable highspeed internet access as an area of opportunity.



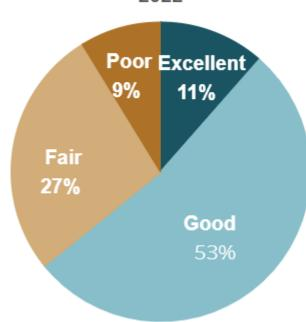


#### 早

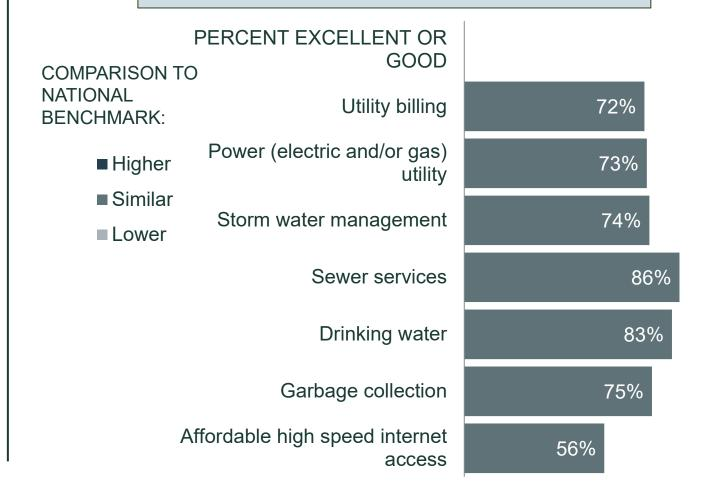
#### **Utilities in Charlottesville**







Please rate the quality of each of the following services in Charlottesville:



# Additional Special Topics

13. For each of the following City services, please indicate if you think the current service level should be increased, remain at current levels, or be decreased.

Increase service	Keep current service level	Decrease service	Don't <u>Know</u>
Building permit and inspection services1	2	3	4
Street and sidewalk maintenance and repairs1	2	3	4
Park maintenance1	2	3	4
Traffic system improvements (intersections, signs, lanes, etc.)1	2	3	4
Bicycle and pedestrian infrastructure1	2	3	4
Police patrol and investigative services1	2	3	4
Proactive code enforcement1	2	3	4
Communicating with residents about City programs, services,			
and activities1	2	3	4
Providing competitive grant funding to local non-profit agencies1	2	3	4
Downtown parking management/enforcement1	2	3	4

14. How important, if at all, are the following issues for the City to address within the next two years?

Fasential	Very important	Somewhat important	Not at all important
Providing quality affordable housing1	2	3	4
Providing services to ensure City is AARP Age-Friendly1	2	3	4
Providing supportive services to previously incarcerated persons1	2	3	4
Increasing services to support the homeless population1	2	3	4
Increasing economic development activities1	2	3	4
Developing job training opportunities1	2	3	4
Increasing the generation of revenue to support City services1	2	3	4
Improving downtown Charlottesville1	2	3	4
Improving park conditions1	2	3	4
Providing more parks and open space1	2	3	4
Improving environmental quality1	2	3	4
Improving street paving conditions1	2	3	4
Improving street and pedestrian lighting1	2	3	4
Reducing crime and disorder1	2	3	4
Improving traffic flow and pedestrian safety1	2	3	4
Increasing transportation options (i.e. car/bike share, shuttles)1	2	3	4
Increasing amount of City-sponsored cultural and community festivals1	2	3	4
Positively marketing the City1	2	3	4

#### **Charlottesville City Services**



For each of the following City services, please indicate if you think the current service level should be increased, remain at current levels, or be decreased.

Increase Service Level

1

-Bicycle and pedestrian infrastructure

Equal increase/Keep Current

- -Communicating with residents
- -Competitive grant funding to local non-profits
- -Traffic System improvements
- -Police patrol and investigative services

**Keep Current Service Level** 




- -Downton parking enforcement
- -Proactive code enforcement
- -Park maintenance
- -Street and sidewalk maintenance and repairs
- -Building permit and inspection service



# Summary of Conclusions

- Residents generally feel safe in Charlottesville but have some concerns about police services.
- Residents appreciate
   Charlottesville's natural environment and recreational opportunities.
- Charlottesville residents widely use alternative forms of transport and support increasing transportation options.
- While ratings for utilities are strong overall, Charlottesville residents point to affordable high-speed internet access as an area of opportunity.



#### **Debriefing The Survey Results**

What findings did you expect?

What findings were surprising?

Are there areas where you need to dig deeper?

In what areas should you focus?

#### **Continue Resident Engagement on Polco**



Don't let the community input and dialogue conclude with the survey.


#### **Post**

# Manager Control of the City of Oshkosh do with the remaining 70 acres of Lakeshore Municipal Golf Course property following the sale of a portion of the golf course to Oshkosh Corporation? Note the discontinue of the course o

#### **Share**



#### **Analyze**



- Library of professional civic content
- Easily post custom surveys & polls

- Representative samples of households
- Accumulating residents on digital panels
- Maps, trendlines and dashboards
- Advanced benchmarking analyses

#### Polco Performance Dashboards





More participation



Good government



More informed participation



Data driven performance management

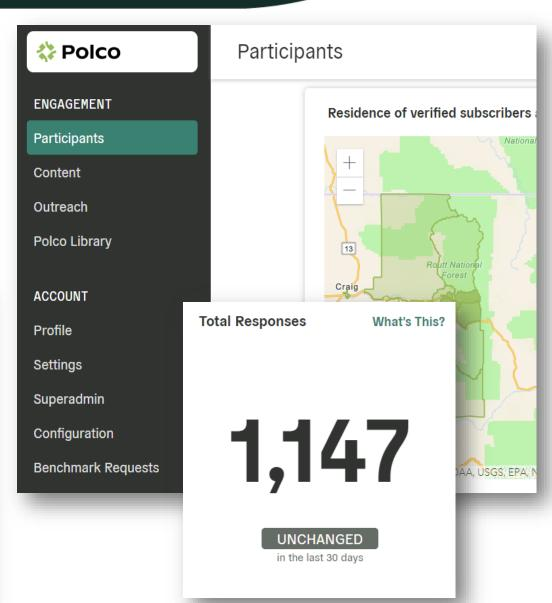


Better balanced participation



Save staff time and effort





#### Questions?

### Thank you!

Joseph Dell'Olio Senior Survey Associate Polco/National Research Center joe@polco.us

